GENESIS GV60 Model shown is the GV60 AWD Sport Plus and includes options available at an additional cost.

All prices are recommended retail prices of Genesis Motor UK Limited incl. statutory VAT. Additional delivery costs, which vary according to your location, may apply.

GENESIS GV60	Model Line	>	Packages Colour Optional Equipment				
	Price OTR ⁺		Main standard features				
		Exterior	Quad LED headlamps with High Beam Assist (HBA) • LED Daytime Running Light (DRL) • Rear LED stop lamp, fog lamps & combination lamp • LED reverse guidelines • Rear spoiler with integrated stop light • Exterior mirror, electrical adjustable, heatable & foldable • Puddle lamp with Genesis logo projection • Hidden exterior door handle in body color • Acoustic windshield • Laminated glass front side & rear				
	_	Wheels	Front & rear brake ventilated disc • Brake caliper, unpainted silver • 19" alloy wheels, silver, technical-spoke design • Tyre pressure monitoring system (TPMS) • Tyre mobility kit (TMK) • High perform the rear				
	_	Interior	Cup holder, center armrest • Interior Garnish, aluminium • Steering wheel, leather & heated • Headlining, sunvisor & A/B/C pillar cover with fabric • Leatherette door center trim • Rear luggage cover • Interior mirror with auto dimming • Crystal Sphere				
	support (driver & passenger) • Electric height adjuster (driver & passenger) • Electric cushion tilt-up (driver & passenger) • Side bolster + cushion & back cusion adjust		Leatherette Seat cover• Front & rear headrest adjustment • Memory function (driver seat) & electric adjustment (driver & passenger seat) • Ergo-motion seat with massage function (driver seat) • Electric lumbar support (driver & passenger) • Electric height adjuster (driver & passenger) • Electric cushion tilt-up (driver & passenger) • Side bolster + cushion & back cusion adjuster (driver) • Electric cusion extension (driver) • Premium relaxation seat (driver & passenger) • Steering wheel, electric adjustable with memory function • Heated seats (front & rear) • Ventilated seats (front) • Rear bench, foldable 60/40 • Leatherette Dashboard				
RWD Premium	RWD Single Motor 168 kW (229 PS) £54,105 ⁺	Safety	Airbag, driver & passenger • Airbag, driver knee • Airbag, thorax + side curtain (front & rear) and pelvis (front) • Airbag, front center • ABS + ESC + DBC + HAC + Trailer stability assist (TSA) + Multi-collision brake (MCB) • eCall • ISOFIX, rear seats • Child door lock (manual) • Rain sensor				
Λάναρομο ντατικό του		Advanced safety	Smart cruise control (SCC) with stop & start • Blind-spot collision-avoidance assist (Rear BCA) • Lane keeping assist (LKA) & Lane following assist (LFA) • Forward collision-avoidance assist (car/pedestrian/bicycle) (FCA) & junction turning (FCA-J) • Intelligent speed limit assist (ISLA) • Manual speed limit assist (MSLA) • Highway driving assist (HDA)				
		Infotainment	12.3" Genesis Infotainment System with integrated navigation, Apple CarPlay, Android Auto, voice recognition and DAB radio • 12.3" digital instrument cluster • Speakers front & rear door, front & rear tweeter, center front speaker, external amp • Steering wheel with control buttons • Digital key 2.0 • Face recognition • Parking sensors (front & rear) • Rear view camera (RVM) with dynamic guidelines • Finger print				
• Driving feeling switch • Shift paddles • 12V power outlet, rear • 2-zone climate control • 2nd row heating floor output • Window defogger, autor		Battery heating system • Electric parking brake (EPB) with autohold function • Ambient lighting including foot area • Premium air filter with air purification system • Keyless Go • Immobilizer • Central door lock • Driving feeling switch • Shift paddles • 12V power outlet, rear • 2-zone climate control • 2nd row heating floor output • Window defogger, automatic • USB port, rear (2x Type C) • USB port, center console front (2x Type A) • Manual rear side curtain • Power outlet for trunk • Wireless phone charger, front • Tailgate, electric and height adjustable • Trailer package (wiring only)					
	_	BEV specific	400 V / 800 V charging technology • i-Pedal • Smart regenerative braking • Drift Mode • Virtual gearshift • Domestic cable (AC) ICCB (in cable control box) type 2 mode 2 • Public charging cable (AC) type 2 mode 3 • Heat pump • PTC heater				

^{+ &#}x27;On The Road' price includes vehicle, number plates, delivery, first registration fee, 5-Year Care Plan and VAT.


	Price OTR ⁺		AWD Sport includes main standard features above		
AWD Sport	AWD Dual Motor WD Sport 160 kW + 74 kW (234 kW / 318 PS) Wheels Alloy wheels 20" silver, technical-spoke design £58,565+		Alloy wheels 20" silver, technical-spoke design		
	Price OTR ⁺		AWD Sport Plus includes main standard features above		
	AWD Dual Motor 180 kW + 180 kW (360 kW / 490 PS) £67,705 ⁺	Wheels	Brake caliper "Black" • 21" alloy wheels, silver, technical-spoke design		
		Interior	Headlining, sunvisor, A/B/C pillar cover & door center trim with velour • Sport pedals in metal		
AWD Sport Plus		Seats	Seat cover with nappa leather		
		Convenience	Preview Electronic Control Suspension (preview ECS) • Electronic limited slip differential		
		BEV specific	Boost Mode		

COLOURS AND TRIM

EXTERIOR COLOURS



INTERIOR COLOURS



TRIM



RWD Premium / AWD Sport Optional & AWD Sport Plus Standard



RWD Premium / AWD Sport Optional & AWD Sport Plus Standard



AWD Sport Plus Optional





19" Alloy
EV Aerodynamic Sport Plus Type
RWD Premium Standard





Summer Primacy 4 235/55 R19 105 W (FW & RW)



20" Alloy
Silver, technical-spoke design
AWD Sport Standard





Summer Pilot Sport EV 255/45 R20 105 W (FW & RW)

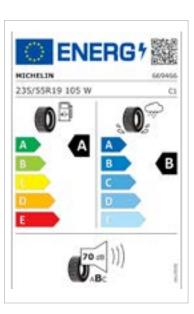


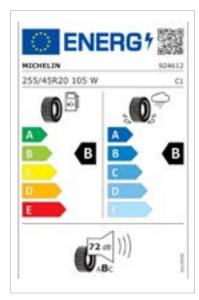
21" Alloy
Silver, technical-spoke design
AWD Sport Plus Standard

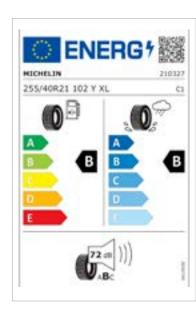




Summer Pilot Sport EV 255/40 R21102 Y XL (FW & RW)







OPTIONAL EQUIPMENT

		Available options	
	Innovation Pack	Quad LED Headlamps with Intelligent Front Lighting System (IFS) • Remote smart parking assist (RSPA) • Head-up display • Surround view monitor (SVM) • Blind-spot view monitor (BVM) • Highway driving assist (HDA II) • Forward collision assist - junction turning & crossing (FCA-JX) • Reverse parking collision-avoidance assist (Reverse PCA)	£2,810
	Nappa Leather Seat Pack (Standard on AWD Sport Plus)	Seat cover with nappa leather • Headlining, sunvisor, A/B/C pillar cover & door center trim with velour	£2,310
AWD Premium & AWD Sport & AWD	Bang & Olufsen Audio System	Bang & Olufsen 17-speaker premium audio system with surround sound • Active Noise Control Road (ANC-R) noise-cancelling system • Front & rear tweeters, forward centre speaker, rear quarter speakers, external amplifier	£990
Sport Plus	Sunroof	Panorama vision roof, fixed (non-opening) • Roof rails • Interior LED personal lights	£1,120
	Vehicle-to-load Pack	Vehicle-to-load (V2L), exterior charge port adaptor & interior socket	£880
	ECM	Exterior mirror with auto dimming	680
	Brake caliper	"White" (NOT AVAILABLE FOR SPORT PLUS) • "Copper" (NOT AVAILABLE FOR SPORT PLUS)	£280
Additional options only for AWD Sport	Preview ECS (Standard on AWD Sport Plus)	Electronic Control Suspension (ECS) with road preview	£650
Additional options only	Performance Nappa Leather Seat Pack	Sport seat design (includes seat cover with nappa leather, headlining, sunvisor, A/B/C pillar cover & door center trim with velour)	£250
for AWD Sport Plus	Brake caliper	Brake caliper "Lime"	£280

TECHNICAL SPECIFICATIONS

BATTERY & E-MOTOR

	168 kW RWD Premium	160 + 74 kW AWD Sport	180 + 180 kW AWD Sport Plus
Type of battery		Li-ion	
Battery Capacity		77,4 kWh	
Range Combined WLTP (based on a full charge)	321 miles	292 miles	289 miles
Range City WLTP (based on a full charge)	429 miles	395 miles	386 miles
Weight		478.8 kg	
Operating Voltage	697 V		
n Board Charger capacity		hase) / 10.5 (Three 11 (Three-phase) 2	
Max. output, front		74 kW (100 PS)	180 kW (245 PS)
Max. output, rear	168.1 kW (229 PS)	160 kW (218 PS)	180 kW (245 PS)
Max. total output	168.1 kW (229 PS)	234 kW (318 PS)	360 kW (490 PS)
Max. torque	350 Nm	605 Nm	700 Nm
Noise level, moving		66 dB (A)	

VEHICLE TO LOAD CAPACITY

	168 kW	160 + 74 kW	180 + 180 kW
	RWD Premium	AWD Sport	AWD Sport Plus
Max. power		3.6 kW	

CHARGE TIME ²

	168 kW RWD Premium	160 + 74 kW AWD Sport	180 + 180 kW AWD Sport Plus
Quick Charge DC (10% > 80%) 350 kW		18 Minutes ³	· ·
Quick Charge DC (10% > 80%) 50 kW	73 Minutes		
Standard AC (10% > 100%) 230 V 16 A 3P / 11 kW	7 Hours 20 Minutes		
Domestic charge with ICCB AC (10% > 100%) (in cable control box)		34 Hours 20 Minut	tes

CHARGING CABLES

	168 kW RWD Premium	160 + 74 kW AWD Sport	180 + 180 kW AWD Sport Plus	
Domes	tic cable (AC) ICCB			
Length		5 m		
Max. Voltage		230 V		
Max. Amperage	Max.Amperage 12 A			
Туре	Type 2 <-> Type G			
Public chargin	g cable (AC) Type 2	Mode 3		
Length		5 m		
Max. Voltage	480 V			
Max. Amperage	32 A			
Туре		Type 2 <-> Type	2	

DRIVING DYNAMICS AND SAFETY

	168 kW RWD Premium	160 + 74 kW AWD Sport	180 + 180 kW AWD Sport Plu	
Suspension type, front		MacPherson Twin	arm	
Suspension type, rear		5 Link Multilink		
Brake type, front	ventilated / Φ360X34t			
Brake type, rear	ventilated / Φ360X20t			
Steering ratio	12.57			
Turning radius		5.97 m		
Tyres	235/55 R19	255/45 R20	255/40 R21	
Rims	8.0J x 19	8.5J x 20	8.5J x 21	

PERFORMANCE²

	168 kW RWD Premium	160 + 74 kW AWD Sport	180 + 180 kW AWD Sport Plus
Acceleration 0-62 mph	7.8 sec	5.5 sec	4.0 sec (in boost mode*)
Acceleration 50-75 mph	5.1 sec	3.7 sec	2.5 sec (in boost mode*)
Top speed	115 mph	124 mph	146 mph

BODY

	168 kW RWD Premium	160 + 74 kW AWD Sport	180 + 180 kW AWD Sport Plus
No. of doors / seats		4/5	
Length / Width / Height (running order)	4515 mm / 1890 mm / 1580 mm		
Wheelbase		2900 mm	
Overhang, front / rear		830 mm / 785 m	ım
Minimum ground clearance	160 mm		
Minimum turning circle	11.94 m		
Mass in running order (minimum)	1975 kg	2095 kg	2145 kg
Max. laden mass	2495 kg	2610 kg	2660 kg
Max. trailer load, braked		1600 kg	
Max. trailer load, unbraked	750 kg		
Vertical load	100 kg		
Luggage comp. capacity (VDA)	432		
Coefficient of drag		0.29	

ELECTRIC ENERGY CONSUMPTION WLTP 1,2

	168 kW RWD Premium	160 + 74 kW AWD Sport	180 + 180 kW AWD Sport Plus
Combined (kWh/100 km)	17.0	18.8	19.1
City (kWh/100 km)	12.8	13.8	14.3

¹The consumption and emission values shown were determined according to the statutory legal measurement procedures. The fuel consumption and emission values shown are based on the Worldwide Harmonised Light Vehicles Test Procedure (WLTP). Further information on the WLTP measurement procedures can be found at https://www.genesis.com/uk/en/wltp.html. Due to the more realistic test conditions, the fuel consumption and CO₂ emission values measured in accordance with the WLTP are often higher than those measured according to the NEDC.

Published in October 2023 | Prices are subject to change

²The electric energy consumption, charge time and performance figures may not reflect real life driving results, which will depend upon a number of factors including the starting charge of the battery, accessories fitted (post-registration), variations in weather, driving styles and vehicle load. The optional equipment you have selected during configuration may result in your configured model corresponding to a different approved vehicle type than a vehicle without the optional equipment. This may also cause deviations in the values for the configured model.

 $^{^{\}rm 3}$ Only with 350 kW ultra-rapid chargers which are not widely available in the UK.

⁴ Boost mode adds a 10-second power boost thanks to the additional 20 kW per each motor.