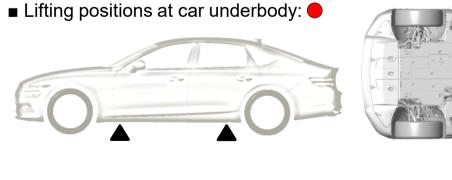



- 1. Chock the wheels and pull the switch to set the parking brake.
- 2. For automatic transmission vehicles, shift into park(P) gear.





ID No.	Version No.	Version date	Page
KMT-RG3-RSI-03-202101	03	01/2021	2 of 4

3. Disable direct hazards / safety regulations

Access to the battery



1. Press and hold the trunk open button located on the instrument panel to open the power trunk.



1. Press the trunk open button located outside the trunk while carrying the smart key to open the power trunk.

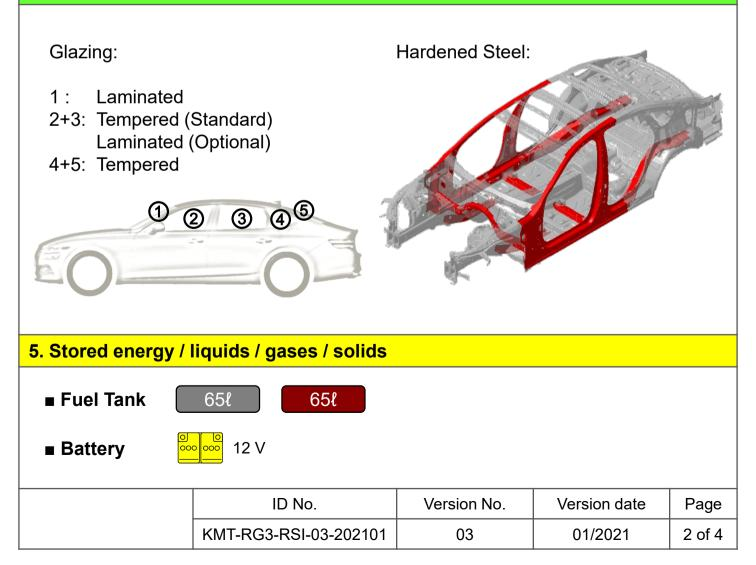


2. To access the battery, remove the clip (A) and release the cover (B).

Disabling procedure

- 1) Switch off the ignition
- 2) Disconnect the negative terminal (-)
- 3) Disconnect the positive terminal (+)

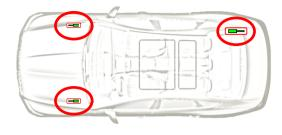
4. Access to the occupants



6. In case of fire

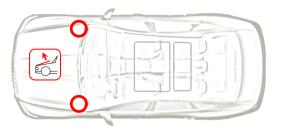
Gas Strut

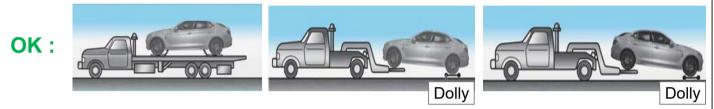
➔ Risk of missile effect



8. Towing / transportation / storage

Pedestrian protection active system
Pyrotechnical actuators





Notice: AWD (All Wheel Drive) vehicle must be towed with all wheels off the ground, either on a flatbed tow truck or using dollies.

Not OK :



Notice :

Do not tow with sling-type equipment. Use a wheel lift or flatbed equipment. Do not tow the vehicle with the rear wheels on the ground as this may cause damage to the vehicle.

ID No.	Version No.	Version date	Page
KMT-RG3-RSI-03-202101	03	01/2021	2 of 4